# Results briefing materials 1Q FY10/24 results (Nov 1, 2023 - Jan 31, 2024)



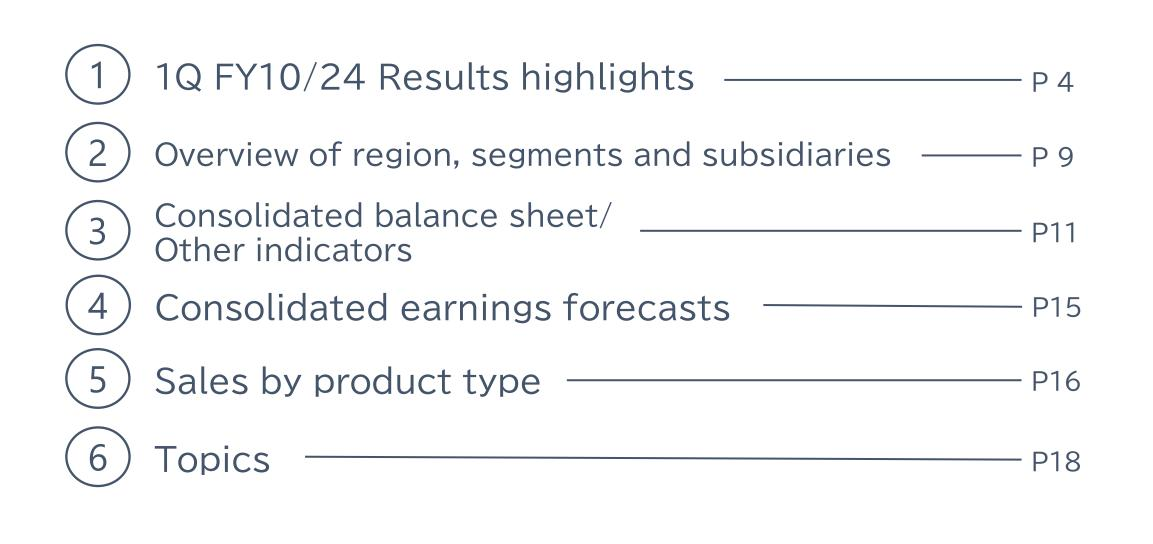
Think outside the box, create new values.



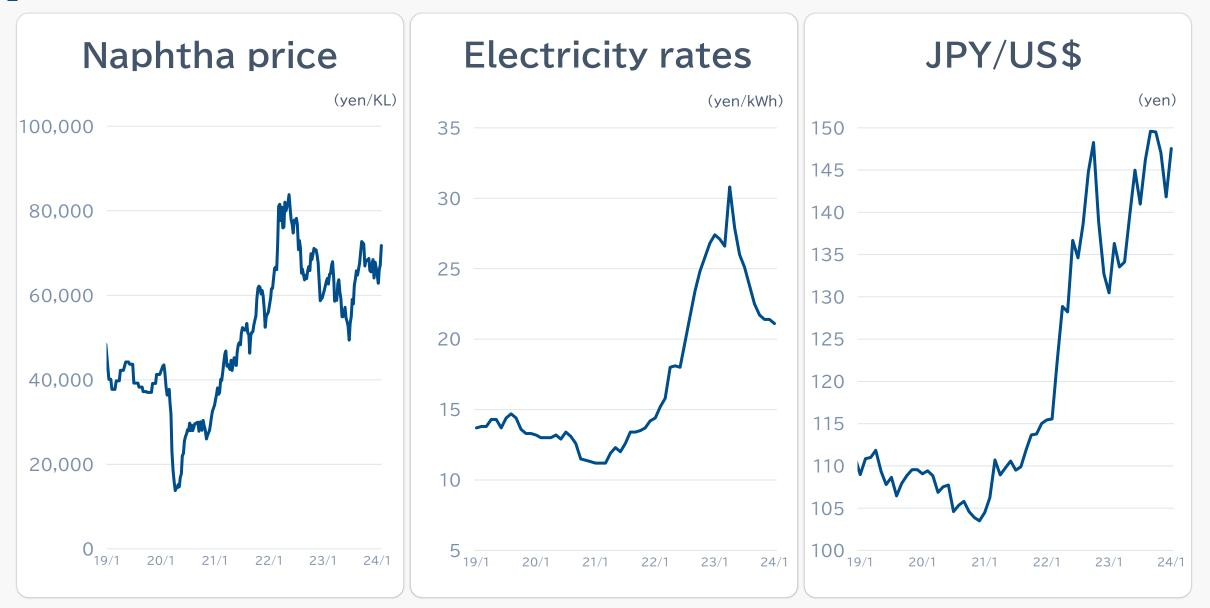


©2024 Hagihara Industries Inc.

#### Table of contents



#### (Reference) Business conditions indicators



### Results highlights -All Company-

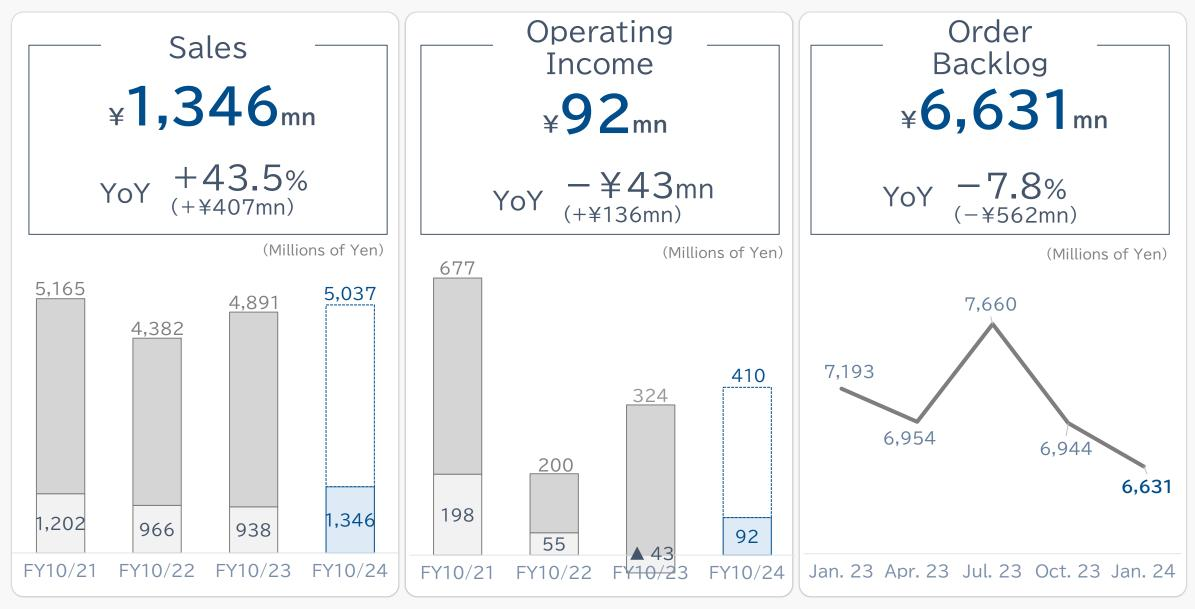


\*Booking of compensation payment related to Chinese subsidiary as extraordinary profit

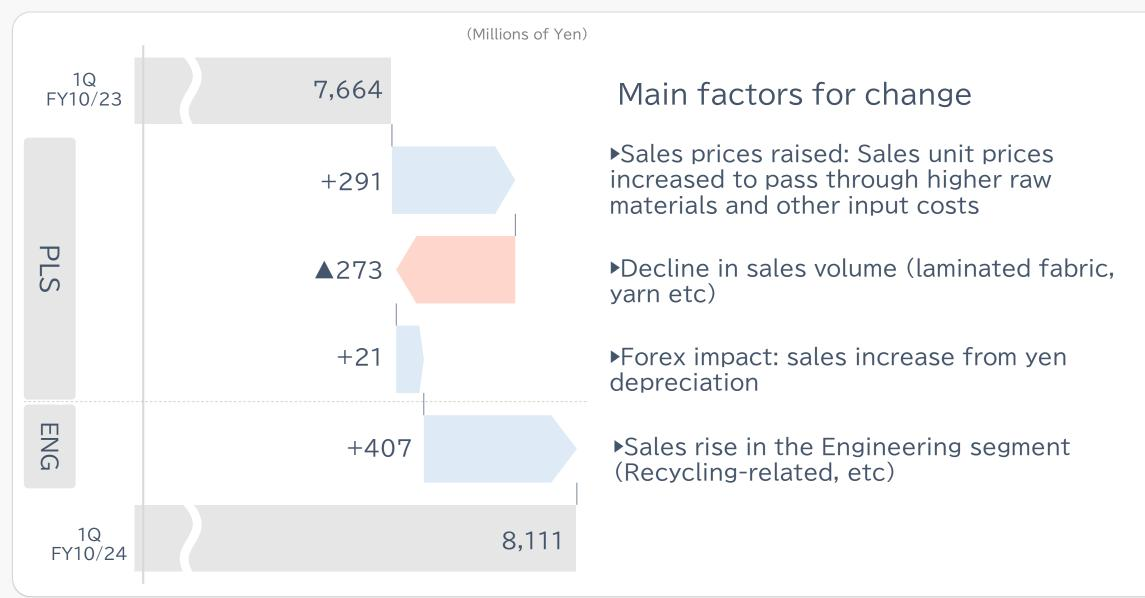
#### Results highlights -Plastic-processed Products (PLS) segment-



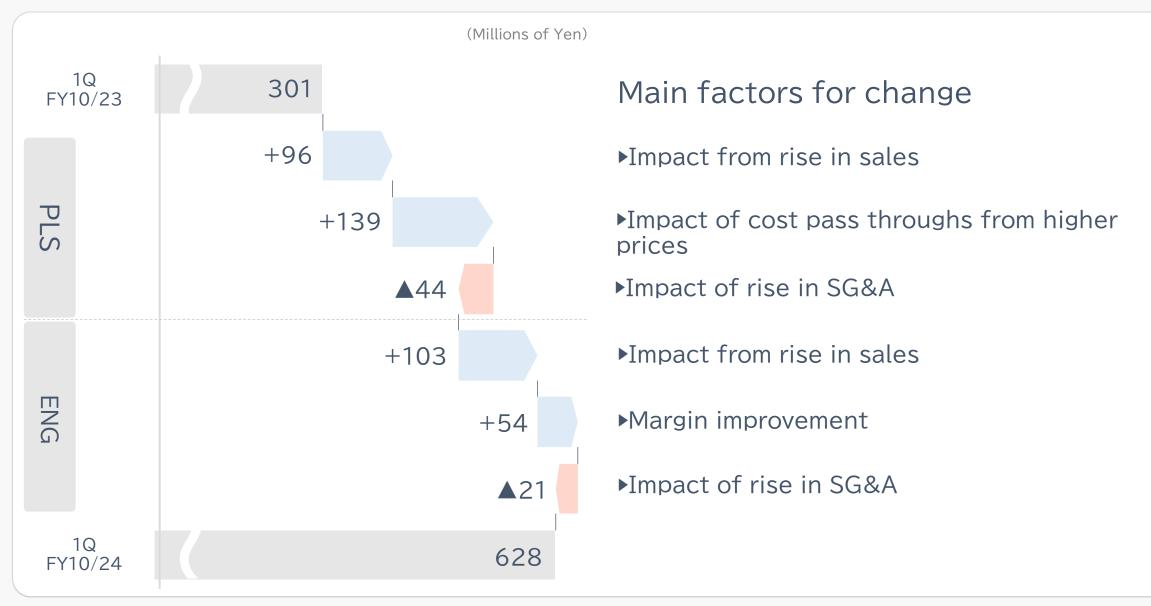
#### Results highlights -Engineering (ENG) segment-



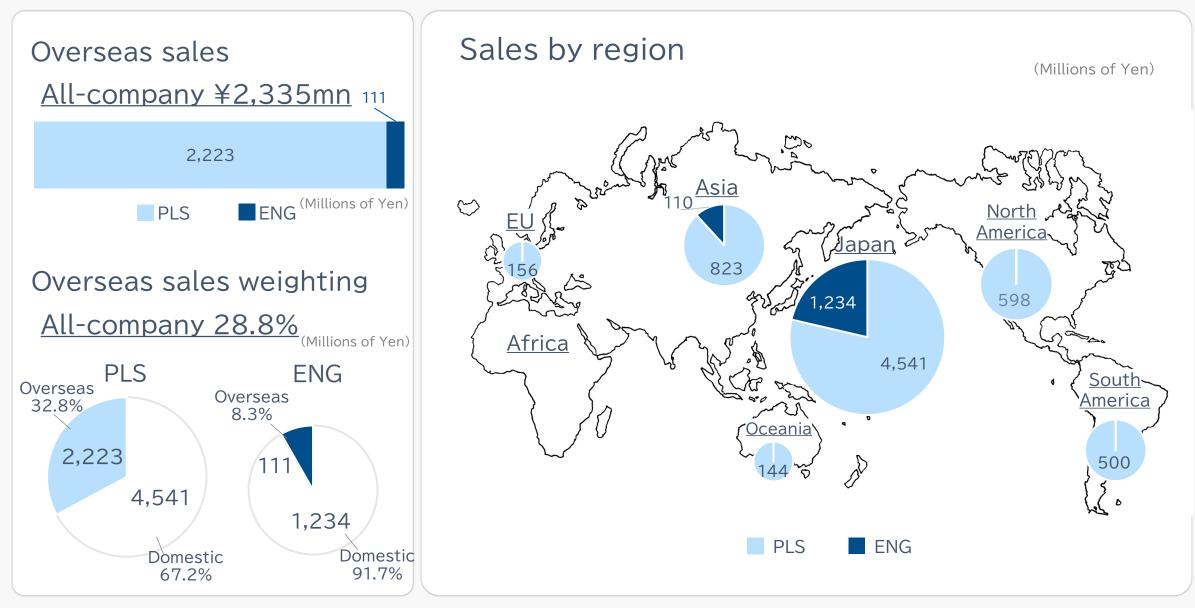
### Consolidated sales analysis



### Consolidated operating income analysis



### Sales by region/segment



#### Overview of segments and subsidiaries

(Millions of Yen)

	1Q FY	10/23	1Q FY10/24			YoY change	
	Sales	Operating income	Sales	Operating income	Sa	Sales Operating income	
Hagihara Industries	3,820	60	3,788	152		-32	92
Japan Fabweld	104	7	95	-55		-9	-62
PT. HWI	1,213	24	1,148	50		-65	26
BarChip Group	1,077	94	1,212	88		135	-6
BarChip	576	267	558	278		-18	11
Toyo Heisei Polymer	1,130	56	1,081	56		-49	0
PLS Total	6,725	344	6,764	536		39	192
Hagihara Industries	891	-17	1,283	82		392	99
Hagihara Machinery (Shanghai)	222	19	152	4		-70	-15
ENG Total	938	-43	1,346	92		408	135

## Consolidated balance sheet

Assets	42,432	(Millions of Ye <b>42,206</b>	Liabilities • Net ass	
Cash and cash	6,138	5,228	Procuremen 3,408 t payables	
equivalents Sales	0.450	8,861	Interest- bearing debt 6,689	6,428
receivables	8,653	0,001	Other current 3,446	3,561
Inventory, wholesale assets, etc.	8,682	8,588	Other fixed 985 liabilities, etc.	976
Fixed assets, etc.	sets, 18,957 19,529		Net assets 27,901	27,729
	23/10	24/1	23/10	0 24/1
Total asset	0.74×		D/E ratio (Debt/Shareholders' Equity) 0.5	0.5
turnover ratio	0.74x	0.77x	Shareholders' equity 65.69	% 65.5%

### CCC (cash conversion cycle)



\*CCC = inventory asset turnover rate + sales receivables turnover rate - procurement payables turnover rate

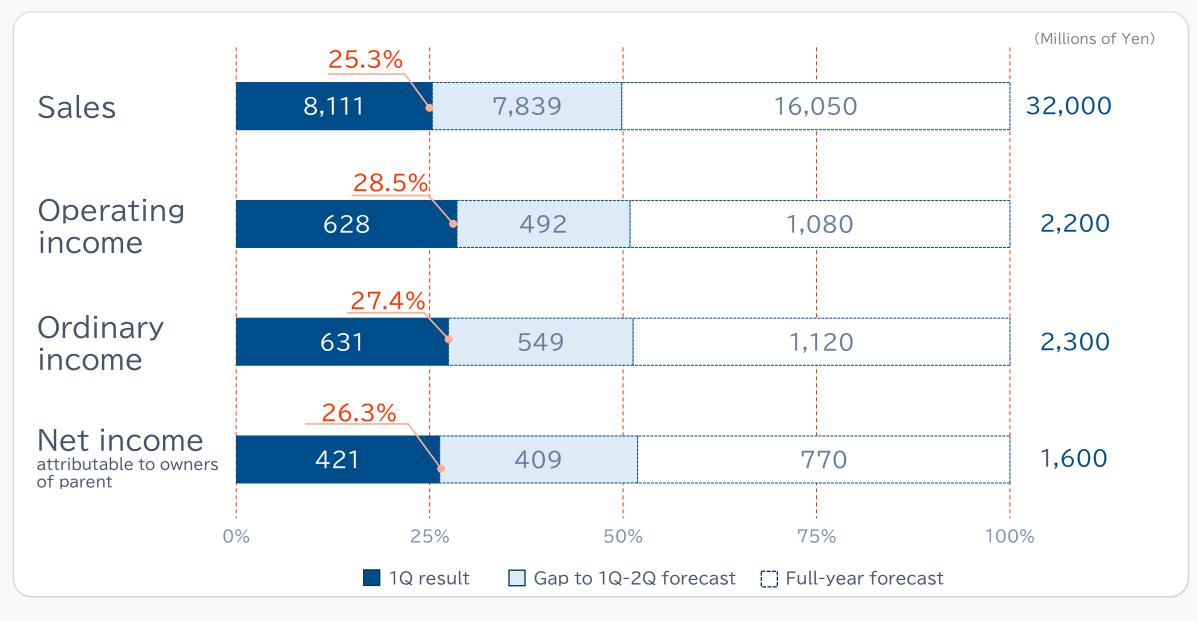
### Financial performance indicators

	FY10/21	FY10/22	FY10/23	1Q FY10/24
ROE(%)	6.6	3.7	11.6	6.1
ROA(%)	4.8	2.6	7.7	4.0

### Main share price indicators

	End-FY10/21	End-FY10/22	End-FY10/23	End-1Q FY10/24
Share price	1,500	1,021	1,605	1,538
Dividend per share (yen)	36	36	50	50 <sup>**1</sup>
Dividend payout ratio (%)	32.2	54.7	22.4	42 <b>.</b> 9
BPS(yen) *Net assets per share	1,744.15	1,856.11	2,028.93	<sup>*2</sup> 2,015.36
PBR(%) *Price-book value ratio	0.86	0.55	0.79	0.76
Number of shareholders (people)	18,908	31, 252	<b>33,074</b> %1 Forecast	*2 <b>33,074</b> *2 As of end-FY10/23

## Consolidated earnings forecasts



#### Sales by product type

(Millions of Yen)

Durchest		Main product/	FY10/21	FY10/22	FY10/23	FY1C	)/24
Pro	duct type	application	Full year	Full year	Full year	1Q (result)	Full year forecast
	Sheets,construction materials	Sheets,laminated fabric,sandbags	5,421	5,804	5,935	1,449	5,771
	Industrial materials	FIBC:flexible container bag,yarn	6,595	7,538	6,635	1,677	7,267
PLS	Synthetic fiber for concrete reinforcement (BarChip)	Infrastructure, construction, mining	3,680	4,825	5,289	1,449	5,924
	Lifestyle materials	Adhesive-related, artificial grass, Meltac	5,890	6,433	7,565	2,010	7,164
	Others	Procured products, etc.	951	967	927	177	833
Total			22,540	25,570	26,353	6,764	26,963


## Sales by product type

						(M	illions of Yen)
		Main product/	FY10/21	FY10/22	FY10/23	FY10/24	
Pro	duct type	application	Full year	Full year	Full year	FY1 1Q (result) 17 669	Full year forecast
	Paper slitters	Electrical materials (insulation), Electronic component wrapping	925	392	519	17	1,004
ENG	Film slitters	Soft packaging materials, optical materials, battery materials	3,413	2,862	3,109	669	2,692
LING	Screen changers, recycling machines	PET bottle recycling	711	1,055	1,021	649	1,145
	Others	Winders, etc.	115	71	241	9	195
	Total		5,165	4,382	4,891	1,346	5,037

#### Topics

#### Absorption of Japan Fabweld Co., Ltd.

On April 1 2024, we absorbed our wholly owned sheet processing subsidiary Japan Fabweld Co., Ltd. In conjunction with the startup of the Kasaoka Factory and the installation of new types of printing machinery, we aim to further monetize and increase value added in the sheet processing and printing business.





#### ■Use of large insulating sheet at the Nanma Dam

Our large insulating sheet was used in curing the concrete of the surface shielding membrane at the Nanma Dam (Tochigi Prefecture). This made possible concrete construction work even during difficult cold periods, contributing to reduction in construction time and costs.

#### Topics

#### Dispatch of sheet to disaster-affected areas

"Roofing tile repair sheets" were created by the expertise of the Japan Association of Pro-Craftsmen for Disaster Recovery, an organization of volunteers assisting in disaster recovery. They allow stable attachment to roofs using a pocket through which timber can be threaded. Enabling the safe and rapid emergency repair of roofs in disaster-affected areas, these highly durable sheets have been used in areas impacted by the Noto Peninsula Earthquake.





### Battery Association for Supply Chain

#### ■Joining the Battery Association for Supply Chain

Hagihara Industries has joined the Battery Association for Supply Chain (BASC), a body which aims to increase the international competitiveness of the Japanese battery supply chain. We supply numerous products used in the manufacture of battery materials, including slitters and rewinders for slicing and winding various types of films and metal foils, and we have joined BASC with a view to promoting technological development and strengthening further in this promising growth area.

#### [Disclaimer]

The forward-looking statements on future earnings performance and other forecasts and strategies contained in these materials are based on information that was available to the company at the time of their creation and certain reasonable assumptions.

However, there is a risk that unforeseeable exceptional circumstances and/or unforeseeable results may cause actual performance to be materially different from that expressed or implied by these forward-looking statements.

The forward-looking statements on future earnings performance alone should not be relied upon as advice to investors.

These materials must not be copied or redistributed for any purpose without permission.

Contact: Operational Support Division (Mr. Yoshida) Hagihara Indsutries Inc.

MAIL:info@hagihara.co.jp URL:https://www.hagihara.co.jp/